

VIENNA INSURANCE GROUP

Investor Presentation



Baader Investment Conference 2023 Munich, 20 September 2023

WE ARE A WELL DIVERSIFIED AND SOLIDLY CAPITALISED INSURANCE GROUP WITH CONTINUOUS DIVIDEND PAYOUTS SINCE 1994



Represented in

30

markets

Around

29,000

employees serve roughly 28mn customers

Solvency Ratio

280%

as of 31 December 2022

More than

50

insurance companies and pension funds

S&P Rating

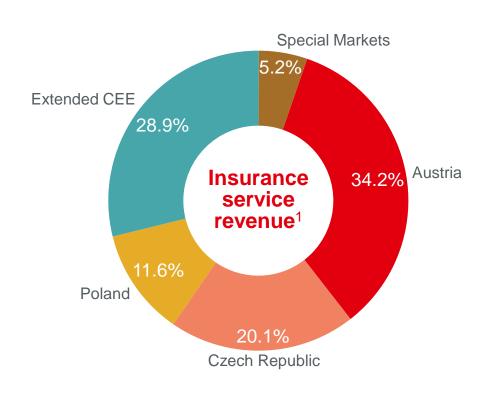
Α+

with stable outlook

Dividend per share for 2022:

€1.30

Continuous dividend payout since 1994



¹ IFRS 17/9 preliminary, unaudited data as of 31 December 2022



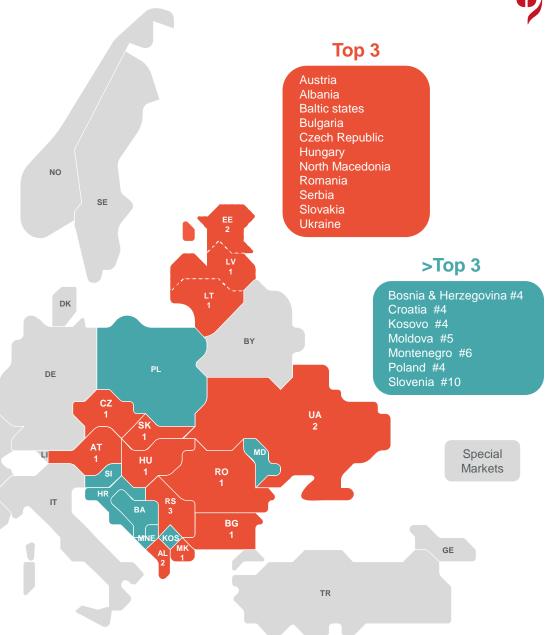
VIG – LEADING INSURANCE GROUP IN CEE

VIG as early mover with excellent market shares



Operating in: **Core Markets Special Markets**

Source: local authorities; data FY 2022 (Ukraine Q3 2022)



OUR SUCCESS IS FOUNDED ON A DIVERSIFIED AND RESILIENT BUSINESS MODEL BASED ON PROVEN MANAGEMENT PRINCIPLES



Local entrepreneurship

- Knowledge of local needs and markets
- Decentralised structures & efficient decision-making procedures
- VIG Holding responsible for steering the Group



Multi-brand policy





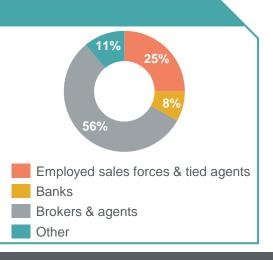




- Utilisation of established local brands → Local identification through market-specific brand(s)
- "Vienna Insurance Group" underlines the Group's internationality and strength

Multi-channel distribution

- Various distribution channels (incl partnership with Erste Group)
- Strongly customer-oriented distribution



Conservative investment and reinsurance policies



- Focus on secure and sustainable investments
- Spreading risk by means of diversification

Financial assets according to IFRS 17/9

4 STRATEGY VIG VIENNA INSURANCE GROUP



CONSISTENT VIG 25 STRATEGIC PROGRAMME





VIG 25 SECURES FURTHER DYNAMIC DEVELOPMENT

Initiatives and projects to optimise, enhance and expand VIG's business model

OPTIMISE	ENHANCE	EXPAND
 Operational excellence by simplification of processes and automation exchange and implement best practices further optimisation in underwriting and pricing 	Create additional customer value and access including partnerships and platforms Increase visibility and attractiveness of products moving towards a hybrid sales model	Expansion of the value chain beyond insurance focus on asset management become more active in pension fund business

A GROUP-WIDE SUSTAINABILITY PROGRAMME COMPLEMENTS VIG 25 STRATEGIC PROGRAMME



Further strengthening sustainability as an integral part of our business model

VIG's Strategic Objectives

Expanding the leading market position in the CEE region

Creating sustainable value

Sustainability objectives with respect to environment, society, customers and employees



Key areas of VIG 25

Digital transformation

Further increasing the efficiency and productivity of the operating business thereby continuing and intensifying the associated digital transformation

Customer approach

Developing new ways to approach and retain customers in order to respond to changing consumer expectations and behaviours

Awareness of risk provision

Promoting consumer understanding of the importance of risk provisions

Sustainability

Further strengthening the concept of sustainability as an integral part and foundation of the business model

7 I STRATEGY VIGI VIENNA INSURANCE GROUP

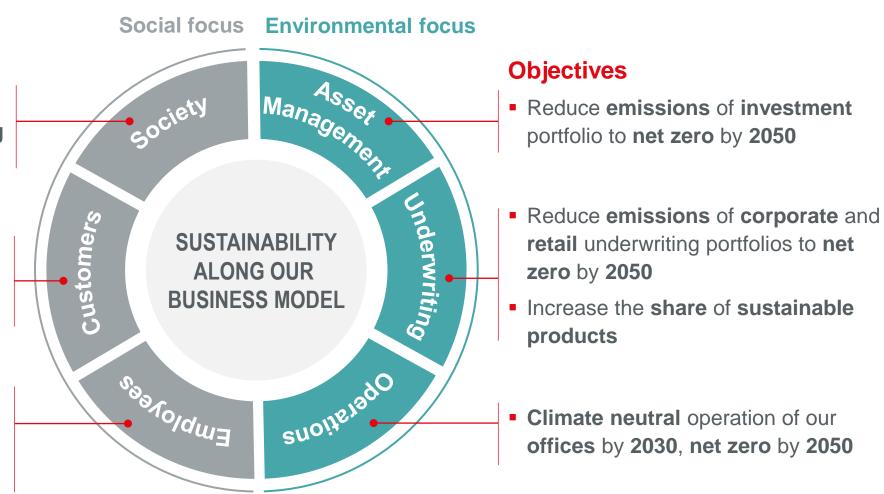


SIX SPHERES OF IMPACT OF VIG 25 SUSTAINABILITY PROGRAMME

Objectives

- Promote risk literacy
- Grow corporate volunteering

- Focus on customer satisfaction
- Close the protection gap
- Attractive employer with equal opportunities for all
- Employee centricity

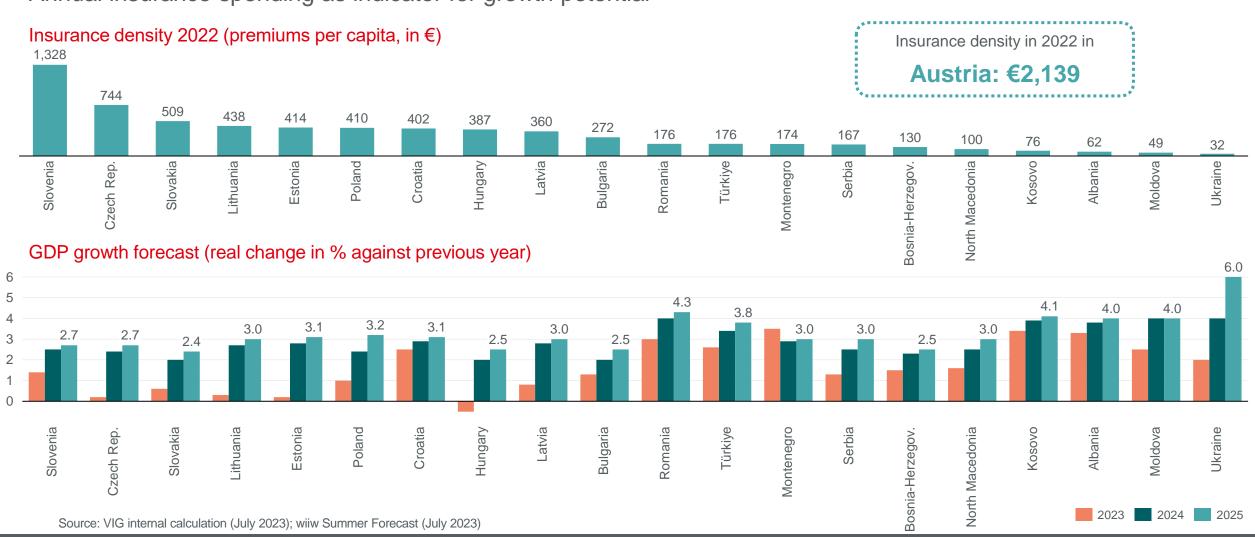


8 I STRATEGY VIGI VIENNA INSURANCE GROUP



TAKING ADVANTAGE OF THE LONG-TERM GROWTH POTENTIAL IN CEE

Annual insurance spending as indicator for growth potential





VIG IN A NUTSHELL

Well diversified over countries and lines of business

Resilient business model

VIG 25 strategic programme

Sustainability programme as integral part of the business model M&A based on strong footprint and selective approach

Strong capitalisation and continuous dividend payer

- Leading insurance Group in CEE
- Operating in 30 markets
- Providing insurance solutions for all lines of business to around 28 million customers
- Local entrepreneurship
- Multi-brand policy
- Multi-channel distribution
- Conservative investment & reinsurance policies
- Binding compliance and governance framework

- Optimising, enhancing and expanding VIG's business model
- Expanding the leading market position in the CEE region
- Creating sustainable value
- Cooperation, collaboration and communication are key

- Six spheres of impact
- Asset Management, Underwriting and Operations with environmental focus
- Social focus in the areas of Employees, Customers and Society
- Over 30 years of M&A experience in CEE
- Taking advantage opportunities and growth potentials in the region
- Most recent acquisition: Aegon CEE business in HU, PL, RO and Türkiye

- A+ Rating with stable outlook (S&P)
- Solvency Ratio in HY 2023: 282%
- Book value per share:
 HY 2023: € 42.32
- Continuous dividend distribution every year since 1994
- Dividend yield 2022: 5.8%

10 | STRATEGY



OUTLOOK 2023

Group profit before taxes in a range of € 700 – 750 million for full-year 2023 expected

- Subject to substantial interest rate changes and market volatilities
- Persisting extreme weather events expected to impact second half of 2023
- War in Ukraine with its far-reaching consequences ongoing
- Overall weaker macroeconomic environment and higher volatility on capital markets are further challenges

Due to increased earnings volatility under the amended accounting regime, the financial performance indicators and the dividend policy are currently being reviewed

- The first-time preparation of the half-year results in accordance with IFRS 9 and IFRS 17 already show the expected increased volatility of results due to the changed interest rate environment
- In particular, within the long-term life and health insurance business, especially those portfolios where the GMM is applied and the share of FVtPL classified investments has significantly increased compared to IAS 39, are affected



6M 2023 RESULTS

APPENDIX

Please note: rounding differences may occur



RESULTS OVERVIEW 6M 2023

Strong performance in challenging environment

Insurance service revenue

€ 5,380.4mn

€ 5.25

• 6M 2022: € 4,732.9mn

Profit before taxes

€ 462.9mn

- 6M 2022: € 212.0mn

Operating Return on Equity

15.8%

- Annualised based on HY result
- **31/12/2022: 10.9%**

Net Combined Ratio (P&C)

94.0%

• 6M 2022: 90.6%

Solvency Ratio

282%

• Own funds: € 11,134mn

SCR: € 3,947mn

interests of € 343.4mn

Annualised earnings per share

Net profit after taxes and non-controlling

13 OVERVIEW



GROUP INCOME STATEMENT

6M 2023 (€ mn)

,	6M 2023	6M 2022	+/- %
Insurance service result	550.8	521.3	5.7
Insurance service revenue - issued business	5,380.4	4,732.9	13.7
Insurance service revenue (PAA)	4,160.5	3,662.0	13.6
Expected claims	527.2	499.6	5.5
Expected directly attributable expenses	275.6	215.5	27.9
Experience adjustment	-3.4	0.1	-
Change of risk adjustment	80.2	79.3	1.1
CSM release	340.2	276.4	23.1
Insurance service expenses - issued business	-4,807.4	-4,099.0	17.3
Incurred claims and directly attributable expenses	-4,811.0	-4,039.5	19.1
Other insurance expenses	3.6	-59.5	-
Insurance service result - reinsurance held	-22.2	-112.6	-80.3
Insurance service revenue - reinsurance held	-793.8	-690.8	14.9
Insurance service expenses - reinsurance held	771.6	578.2	33.5
Net investment result	233.4	-149.1	-
Investment result	1,098.4	-1,245.1	-
Income and expenses from investment property	30.0	23.4	28.6
Insurance finance result	-910.8	1,063.7	-
Result from at-equity consolidated companies	15.7	8.9	77.4
Finance result	-52.1	-42.7	22.0
Other income and expenses	-269.1	-117.5	>100
Business operating result	463.0	212.0	>100
Adjustments	-0.1	0.0	-
Result before taxes	462.9	212.0	>100
Taxes	-110.1	-57.1	92.8
Non-controlling interests	-9.4	-7.5	25.8
Result for the period after taxes and non-controlling interests	343.4	147.4	>100

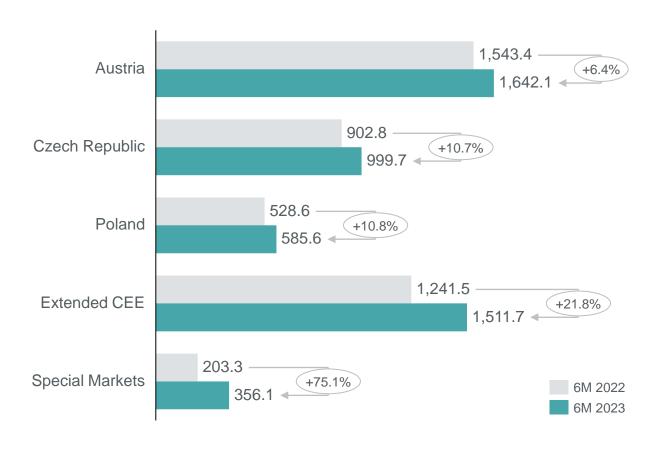
- Positive development of the insurance service revenue in all segments; the increase results primarily from the dynamic premium development in PAA as well as from the higher CSM release in GMM and VFA
- Net investment result in the comparison period was burdened by measures taken (€ 126.1mn) in relation to Russian investment exposure; through the sale of Russian bonds in the first half of 2023 a profit of € 20.3mn was achieved; overall current income growing due to increased interest rate environment
- Result before taxes up by € 251mn; result in the first half of 2022 was significantly influenced by the interest rate development; contribution of the long-term life and health insurance business in 6M 2022 substantially lower
- Tax ratio of 23.8% (6M 2022: 26.9%)

14 | FINANCIALS VIG | VIENNA INSURANCE GROUP



INSURANCE SERVICE REVENUE OF 5.4 BILLION EURO UP BY 13.7%

Insurance service revenue by segments (€ mn)



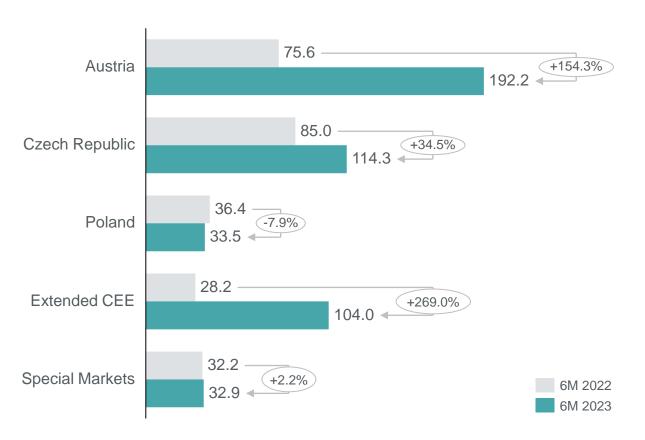
- AT: Insurance service revenue up by € 98.7mn driven by increased gross written premiums in the non-life lines of business
- CZ: Double-digit growth due to positive development in the motor lines of business
- PL: Revenue growth mainly driven by gross written premium increases in casco and other property business
- Extended CEE: Revenue up by € 270.2mn impacted by first-time consolidation of Alfa (former Aegon) in Hungary and supported by positive developments in casco in Romania and Bulgaria as well as solid growth in the non-life lines of business in Slovakia
- Special Markets: Substantial increase of € 152.8mn in the insurance service revenue driven by good performance in all lines of business in Türkiye and Georgia including the first-time consolidation of Viennalife (former Aegon) in Türkiye

Group Functions € 798.3mn (6M 2022: € 744.4mn) +7.2%; Consolidation € -513.1mn (6M 2022: € -431.1mn) +19.0%



SUBSTANTIALLY IMPROVED RESULT BEFORE TAXES OF 462.9 MILLION EURO

Result before taxes (€ mn)



- AT: strong improvement of the result before taxes to € 192.2mn; 6M 2022 mostly impacted by the measures taken in relation to the Russian investment exposure
- CZ: result before taxes up by € 29.3mn mainly driven by a positive development of the net investment result
- PL: deterioration of the combined ratio leads to a slightly decreased result before taxes of € 33.5mn
- Extended CEE: significant profit increase by € 75.8mn impacted by first-time consolidation of Alfa (former Aegon) in Hungary and due to improved net investment result, especially in Slovakia and the Baltics
- Special Markets: improved result before taxes due to the firsttime consolidation of Viennalife (former Aegon) in Türkiye and better health business in Georgia

Group Functions € -14.0mn (6M 2022: € -45.3mn) -69.2%; Consolidation € 0.0mn (6M 2022: € 0.0mn)

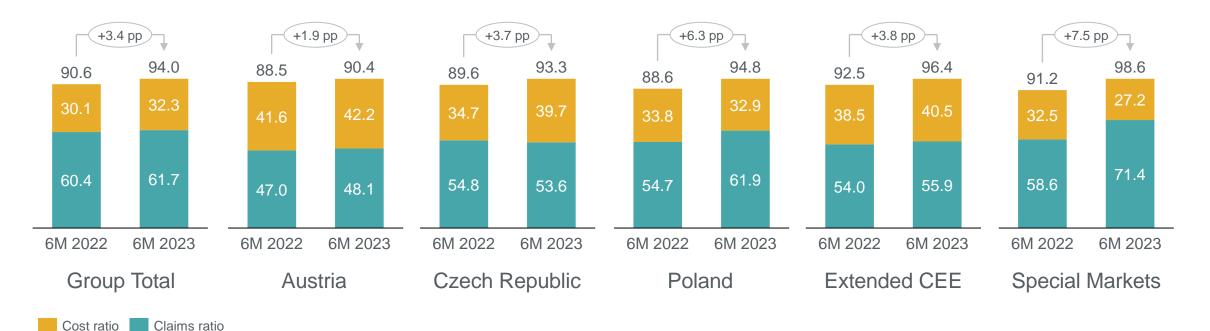
16 | FINANCIALS VIG | VIENNA INSURANCE GROUP



NET COMBINED RATIO P&C OF 94.0%

Overview plus market segments (CoR net, %)

- Net insurance service expenses of € 3,325.1mn (€ 2,826.8mn) / Net insurance service revenue of € 3,539.1mn (€ 3,121.0mn)
- Increased combined ratio primarily due to the consideration of higher claims volatilities in the liability for incurred claims (LIC)
- In the Czech Republic, positive one-off in 6M 2022 due to high commission accruals in connection with the first-time application of IFRS 17
- In Poland, low MTPL prices deteriorate the claims ratio and in Türkiye, claims costs increase driven by inflation



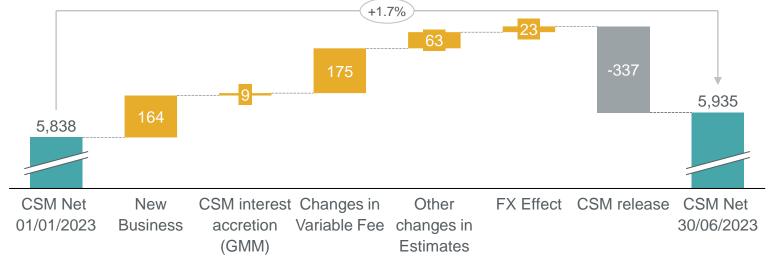
17 | FINANCIALS



CONTRACTUAL SERVICE MARGIN & L/H NEW BUSINESS

6M 2023

Total Net CSM roll-forward (€ mn)



L/H New Business (€ mn)



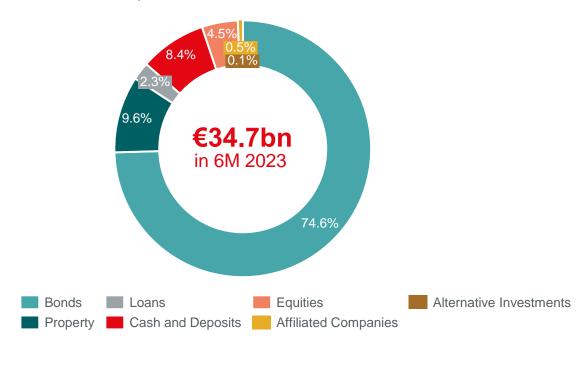
- CSM of € 5.9bn up by 1.7% compared to opening value
- Excellent profitability of new business in L/H with 7.2%; NB Margin increased compared to 5.8% at year-end 2022



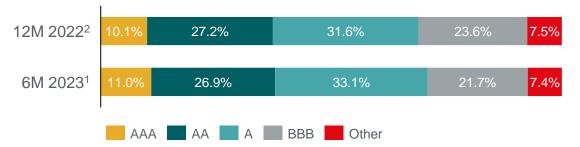
INVESTMENT SPLIT

The presented split refers to the investments held at VIG's own risk

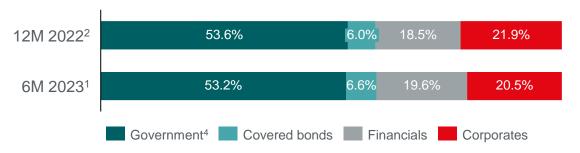
Investment split¹



Bond portfolio by rating³



Bond portfolio by issuer



¹ IFRS 9 ² IAS 39

³ Based on second-best rating ⁴ Government bonds also include bonds issued by supranational organisations, government agencies, federal or constituent states and municipalities



GROUP BALANCE SHEET

30/06/2023 (€ mn)

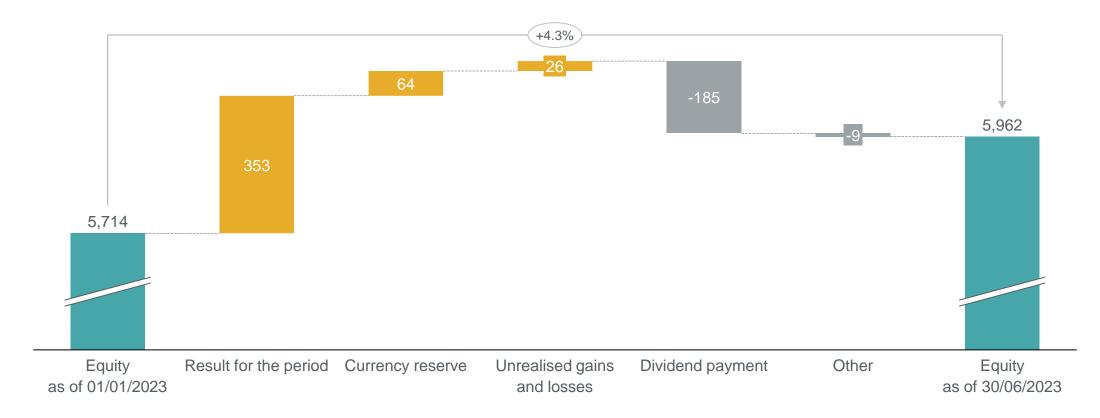
,	30/06/2023	31/12/2022	+/- %
Cash and cash equivalents	1,774.0	2,315.2	-23.4
Financial assets	37,038.2	35,814.0	3.4
Receivables	527.9	490.7	7.6
Current tax assets	193.7	175.9	10.2
Investments in associates and joint ventures	187.4	288.0	-34.9
Insurance contracts assets issued	178.4	140.8	26.7
Reinsurance contracts assets held	1,945.5	1,874.5	3.8
Investment property incl. building right	2,701.5	2,645.0	2.1
Property and equipment	620.9	608.7	2.0
Other assets	130.3	120.5	8.1
Goodwill	1,468.2	1,438.7	2.1
Intangible assets	601.0	585.8	2.6
Deferred tax asset	572.4	541.2	5.8
Right-of-use assets	192.1	178.7	7.5
Total assets	48,131.4	47,217.7	1.9
Liabilities and other payables	968.7	949.8	2.0
Current tax liabilities	155.1	115.6	34.2
Financial liabilities	2,665.6	2,912.6	-8.5
Other liabilities	88.4	78.4	12.7
Insurance contracts liabilities issued	37,254.8	36,370.4	2.4
Reinsurance contracts liabilities held	17.0	37.7	-54.8
Provisions	629.9	669.9	-6.0
Deferred tax liabilities	390.1	369.4	5.6
Consolidated shareholders' equity	5,961.7	5,713.9	4.3
Non-controlling interests	242.2	241.3	0.4
Total liabilities	48,131.4	47,217.7	1.9



EQUITY DEVELOPMENT

6M 2023

Change in consolidated Shareholders' Equity (€ mn)





OPERATING RETURN ON EQUITY OF 15.8%

• Group operating profit annualised based on half-year result in relation to average equity adjusted for unrealised gains and losses

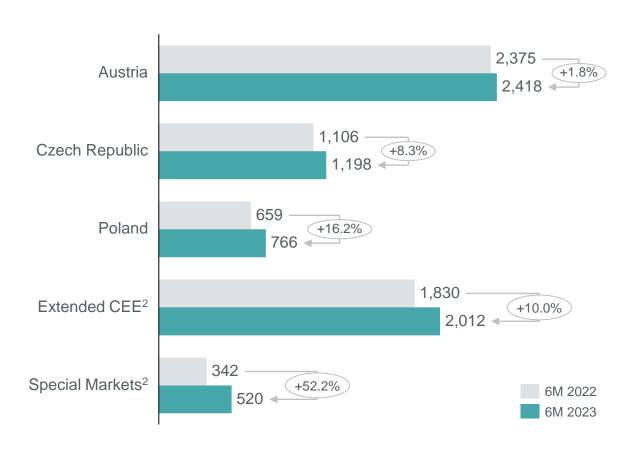
30/06/2023	31/12/2022	31/12/2021
5,961.7	5,713.9	5,308.3
-5.5	20.1	-139.4
5,956.2	5,734.0	5,168.9
5,845.1	5,451.4	
463.0	594.7	
15.8%	10.9%	
	5,961.7 -5.5 5,956.2 5,845.1 463.0	5,961.7 5,713.9 -5.5 20.1 5,956.2 5,734.0 5,845.1 5,451.4 463.0 594.7

¹ Adjusted by non-controlling interests

GROSS WRITTEN PREMIUMS UP BY 10.8% BASED ON GROWTH IN ALL SEGMENTS



Gross written premiums¹ (€ mn)



- Overall, strong premium growth in the first six months resulting in total GWP of € 7,306.7mn
- Premium growth in Austria and the Czech Republic coming from non-life and health business; life single premium business in both markets in the first half of the year declining
- Double-digit premium growth in Poland (+€ 106.7mn) driven by casco, other property and life single premium business
- Premium growth in the segment Extended CEE (+€ 182.4mn) primarily driven by a very positive development in non-life segment in Hungary (+€ 103.1mn) as well as solid growth in motor and health in the Baltic states (+€ 40.9mn) and Slovakia (+€ 24.9mn)
- Premium growth rate in Special Markets almost exclusively coming from Türkiye (+€ 171.7mn) based on first-time consolidation and strong premium growth in life business in Viennalife (former Aegon) as well as in motor and property in Ray Sigorta

¹ Gross written premiums not part of IFRS 17/9 reporting

² The previous year's figures have been adjusted for the addition of the Aegon companies compared to the publication of 6M 2022



GLOSSARY

IFRS 17/9

CSM	Contractual service margin
FVA	Fair value approach
FVtOCI	Fair value through other comprehensive income
FVtPL	Fair value through profit and loss
GMM	General measurement model
L/H	Life/Health

Abbreviation

LIC

P&C

PAA

RA

VFA

Liability for incurred claims

Premium allocation approach

Property and casualty

Variable fee approach

Risk adjustment



6M 2023 RESULTS

APPENDIX

Please note: rounding differences may occur



EXPERIENCED MANAGING BOARD

Six board members as of 1 July 2023



Hartwig Löger, CEO



Peter Höfinger, Deputy CEO



Liane Hirner, CFRO



Gerhard Lahner, COO



Gabor Lehel, CIO



Harald Riener

Credit: Ian Ehm

26 | APPENDIX VIG | VIENNA INSURANCE GROUP



VIG SHARE (I)

Number of common shares: 128,000,000 / ISIN: AT0000908504

General information

Listings	Ticker	Rating	Major Indices
Vienna	Stock Exchanges: VIG	Standard & Poor's:	ATX
Prague	 Bloomberg: VIG AV / VIG CP / VIG XH 	A+, stable outlook	ATX Prime
Budapest	Reuters: VIGR.VI / VIGR.PR / VIGR.H		PX

VIG compared to ATX and Stoxx Europe 600 Ins.



Analyst recommendations (30/06/2023)



Share price development 6M 2023

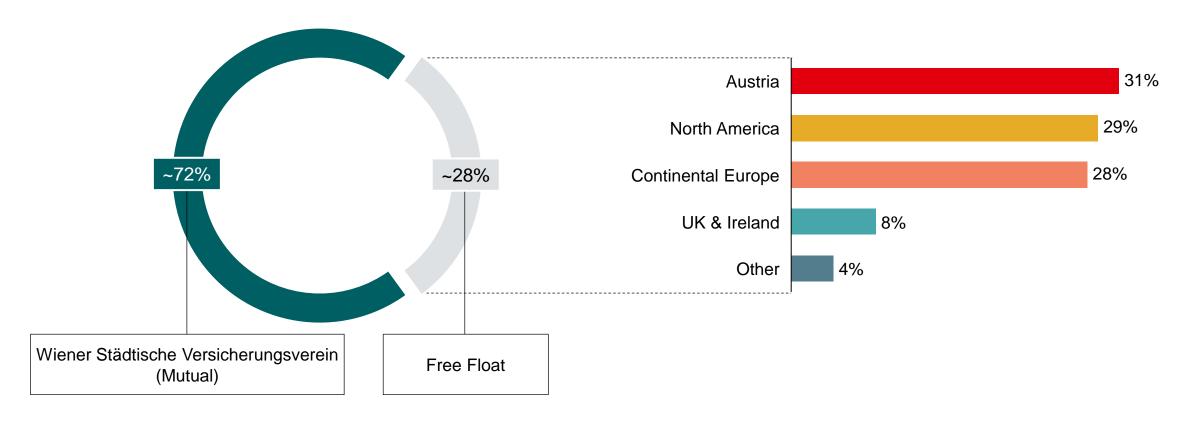
High	EUR	27.35
Low	EUR	22.25
Price as of 30 Jun 2023	EUR	23.95
Market cap.	EUR	3.07bn
Share performance (excl. dividends)	%	+7.2

27 | APPENDIX VIG | VIENNA INSURANCE GROUP



VIG SHARE (II)





¹ Split of identified shares, May 2023 (Source: S&P Global)



WIENER STADTISCHE



BELARUS



BOSNIA-HERZEGOVINA



VIENNA INSURANCE GROUP

BULGARIA



VIENNA INSURANCE GROUP

CROATIA

WIENER

OSIGURANJE

CZECH REPUBLIC

Æ

Kooperativa

ČPP

VIG Re

DENMARK

VIENNA INSURANCE GROUP Seesam 🕨 VIENNA INSURANCE GROUP

ESTONIA

COMPENSA &

FRANCE



GEORGIA





GERMANY





HUNGARY



ITALY



WIENER

KOSOVO



LATVIA



LIECHTENSTEIN



LITHUANIA



MOLDOVA



MONTENEGRO



NORTH MACEDONIA





NORWAY



POLAND





ROMANIA





VIENNA INSURANCE GROUP







SLOVENIA



SWEDEN



TÜRKIYE



UKRAINE











CONTACT DETAILS / FINANCIAL CALENDAR

Investor Relations / investor.relations@vig.com / www.group.vig



Nina	Higatzb	erger-Schwarz
------	---------	---------------

Tel. +43 (0)50 390 – 21920 nina.higatzberger@vig.com

Sylvia Hollerer

Tel. +43 (0)50 390 – 21919 sylvia.hollerer@vig.com

Katarzyna Bizon

Tel. +43 (0)50 390 – 20071 katarzyna.bizon@vig.com

Lena Paula Grießer

Tel. +43 (0)50 390 – 22126 lena.paula.griesser@vig.com

Petra Haubner

Tel. +43 (0)50 390 – 20295 petra.haubner@vig.com

Sylvia Machherndl

Tel. +43 (0) 50 390 – 21151 sylvia.machherndl@vig.com

in Follow us on LinkedIn

Financial calendar 2023

Date	Event
15 Mar. 2023	Preliminary results for the financial year 2022
19 Apr. 2023	Results, Annual Report and Sustainability Report for the year 2022
16 May 2023	Record date Annual General Meeting
26 May 2023	Annual General Meeting
30 May 2023	Ex-dividend day
31 May 2023	Record date dividend
31 May 2023	Update first quarter 2023
01 Jun. 2023	Dividend payment day
30 Aug. 2023	Results for the first half-year 2023
30 Nov. 2023*	Update first three quarters 2023

^{*} Preliminary planning

DISCLAIMER

VIENNA INSURANCE GROUP Protecting what matters.

IMPORTANT NOTICE

These materials do not constitute or form part, or all, of any offer or invitation to sell or issue, or any solicitation of any offer to purchase or subscribe for, any securities in any jurisdiction in which such solicitation, offer or sale would be unlawful, nor shall part, or all, of these materials form the basis of, or be relied on in connection with, any contract or investment decision in relation to any securities.

These materials contain forward-looking statements based on the currently held beliefs and assumptions of the management of VIENNA INSURANCE GROUP AG Wiener Versicherung Gruppe ("VIG"), which are expressed in good faith and, in their opinion, reasonable. These statements may be identified by words such as "expectation" or "target" and similar expressions, or by their context. Forward-looking statements involve known and unknown risks, uncertainties and other factors, which may cause the actual results, financial condition, performance, or achievements of VIG, or results of the insurance industry generally, to differ materially from the results, financial condition, performance or achievements express or implied by such forward-looking statements. Given these risks, uncertainties and other factors, recipients of this document are cautioned not to place undue reliance on these forward-looking statements. VIG disclaims any obligation to update these forward-looking statements to reflect future events or developments.

IFRS 17/9 financial figures in this presentation have not been audited.

Please note that calculation differences may arise when rounded amounts and percentages are summed automatically.