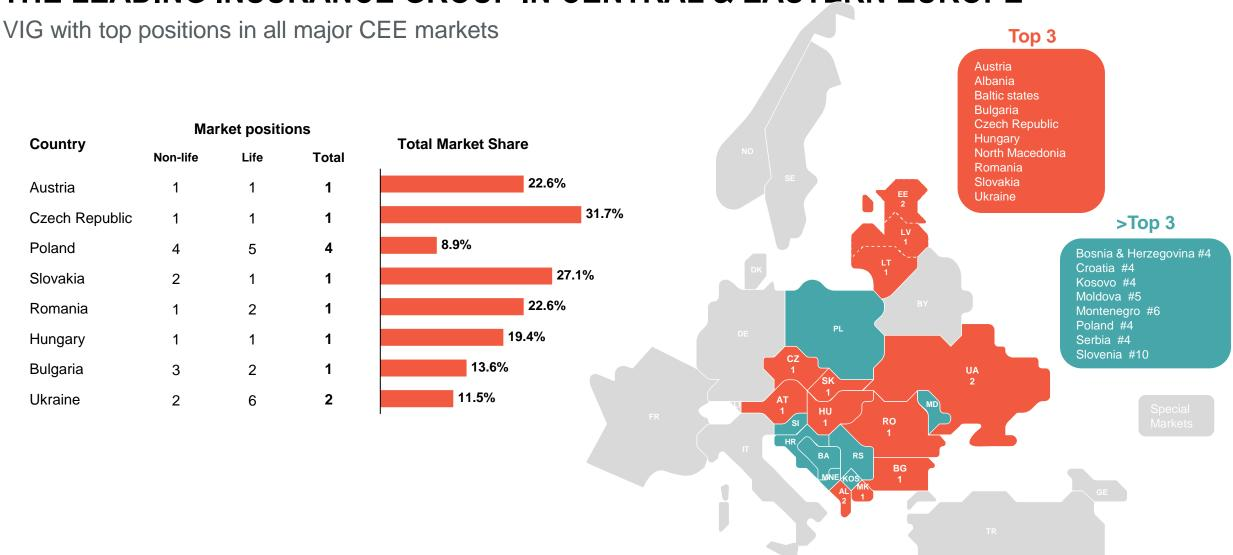


# 3M 2023 UPDATE PRESENTATION

Liane Hirner, CFRO Peter Höfinger, Member of the Managing Board

Vienna, 31 May 2023





### THE LEADING INSURANCE GROUP IN CENTRAL & EASTERN EUROPE

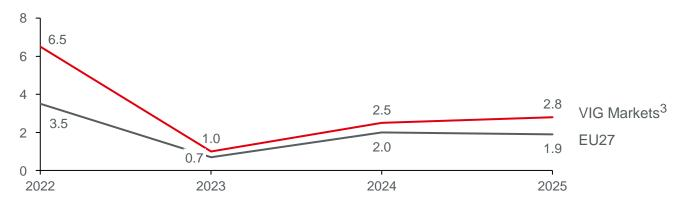
Source: local authorities; data full-year 2022 (Serbia and Ukraine Q3 2022)

٦Ē

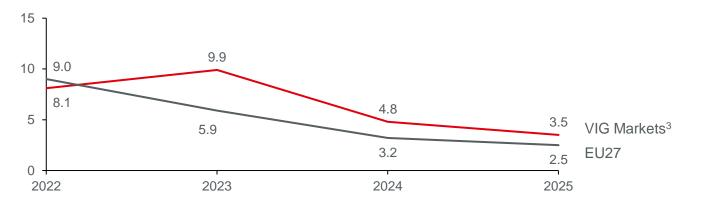
### CHALLENGING MACROECONOMIC ENVIRONMENT

GDP growth of VIG markets above EU27

Forecast GDP (in %)<sup>1</sup>



#### Forecast Consumer Price Index (in %)<sup>2</sup>



- Real weighted GDP growth in VIG markets above the EU27 average
- Revised growth expectations for 2023 below 2022 levels
- Slight recovery from 2024-25 onwards

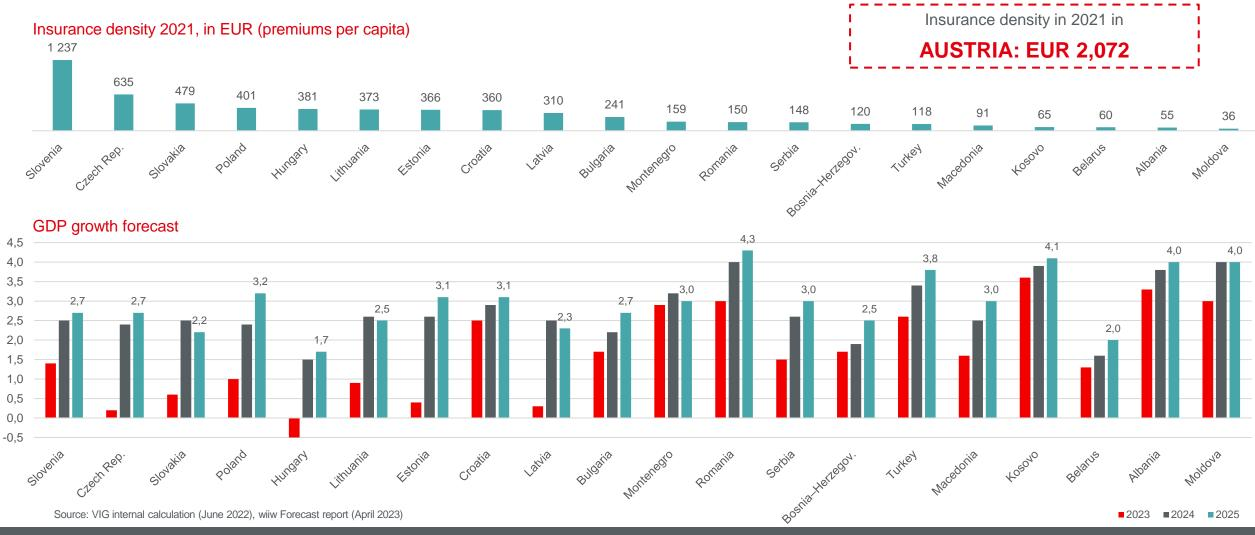
- CPI expected to fall from 2023 onwards
- Continuously persistent inflation rates of over 10% in major VIG markets (CZ, PL, HU, SK) lead to a slight increase of CPI in 2023
- From 2024, the weighted CPI in VIG markets converges to the EU27 average

Source: wiiw, OeNB, Statistik Austria, Teamanalyse | 1 VIG market-share-weighted GDP growth | 2 VIG market-share-weighted CPI development | 3 excl. Special Markets (DE, GE, LI, TR) and Group Functions; unconsolidated



### TAKING ADVANTAGE OF THE LONG-TERM GROWTH POTENTIAL IN CEE

Annual insurance spending as indicator for growth potential



4 UPDATE 3M 2023

VIG I VIENNA INSURANCE GROUP

### APPROVAL FROM ROMANIAN AUTHORITY RECEIVED

VIG working towards closing of the acquisition of the Polish and Romanian entities

#### **Business in Poland and Romania**

- Life insurance and service companies as well as pension funds
- € 84mn premium volume in life (unit-linked and traditional life business)
- € 4.9bn Assets under Management
- Number of customers close to 2.9mn
- Closing expected for upcoming weeks
- Closing the acquisition in Poland and Romania is the final step for completing the whole Aegon transaction

### **PREMIUMS & SOLVENCY**

Solid start into the business year 2023

### Gross written premiums

## € 3,871.3mn (+12.1%)

- Excluding first-time consolidation effect from Aegon Hungary and Türkiye premiums up by 7.1%
- All segments contributing to positive premium development
- Strong pricing in non-life supported by inflationary environment
- Figures and KPIs according to IFRS 9 and IFRS 17 will be provided with half-year results 2023

### Solvency Ratio

284%

- Q1 2023 including transitionals
- Solvency Ratio of 257% excluding transitionals

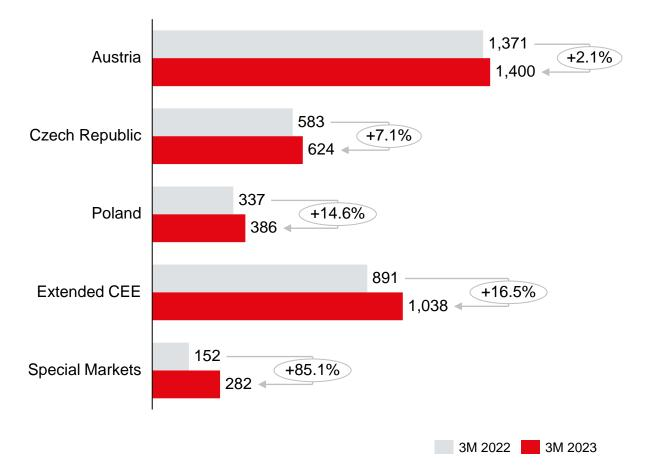
#### Dividend per share

€ 1.30

- Dividend proposal of € 1.30 per share was approved by the Annual General Meeting
- Dividend payout ratio is 35.7% of the profit after taxes and non-controlling interest
- Dividend yield is 5.8%
- Dividend payment day June 1, 2023

### **TOP-LINE UP BY 12.1% BASED ON GROWTH IN ALL SEGMENTS**

Gross written premiums (€ mn; y-o-y change)



Group Functions € 736mn (3M 2022: € 660mn) +11.6%; Consolidation -€ 594mn (3M 2022: -€ 538mn) +10.5%

- Overall, strong premium growth in the first quarter, resulting in GWP of € 3,871.3mn
- Solid premium development in Austria and the Czech Republic coming from growth in non-life and health business; life single premium business in both markets in the first three month declining
- Double-digit premium growth in Poland (+€ 49.2mn) driven by casco, other property and life single premium business
- Premium growth in the segment Extended CEE (+€ 147.3mn) primarily driven by the first-time consolidation of Aegon Hungary (+€ 120.3mn) as well as positive developments in motor and health in the Baltics
- Premium growth rate in Special Markets almost exclusively coming from Türkiye based on first-time consolidation effect of Aegon (+€ 51.1mn) and strong premium growth in RaySigorta driven by motor

### MAIN MARKETS OVERVIEW FOR THE FIRST QUARTER 2023

Austria, Czech Republic & Poland



### **VIG insurance companies**

- Good growth in both companies
- Positive development in the health insurance
- Decreasing life single premium business

#### **Economic environment**

Sluggish economic development expected to continue in 2023; despite current inflation increase (>10% beginning of 2023), gradual decline foreseen



#### **VIG** insurance companies

- Still solid market environment
- Growth mainly driven by motor and property
- Claims frequency development in motor similar to previous year (at pre-Covid levels)

#### **Economic environment**

 The Czech economy is expected to avoid a recession; the slowdown should be temporary; renewed growth from 2024 onwards



#### VIG insurance companies

- Motor market remains challenging
- Focus on property business
- Outstanding growth in life, especially in life single premium business

#### **Economic environment**

 High interest rates are having a major effect on private consumption; falling inflation and a recovery in household incomes will gradually restore demand/sales, thereby paving the way for growth toward the end of 2023

Source macroeconomic data: Erste Group Research (March 2023); wiiw Forecast report (April 2023)

### RUSSIAN EXPOSURE UPDATE AND BANK EXPOSURE OVERVIEW

#### **Update Russian Exposure**

- YE 2022, Russian government and corporate bond exposure totalled ~€ 165mn
- Half of this Russian bond exposure was impaired in Q2 2022 (~€ 84mn)
- Since the beginning of 2023, a nominal value of ~€ 51mn at an average selling price of 78% was sold

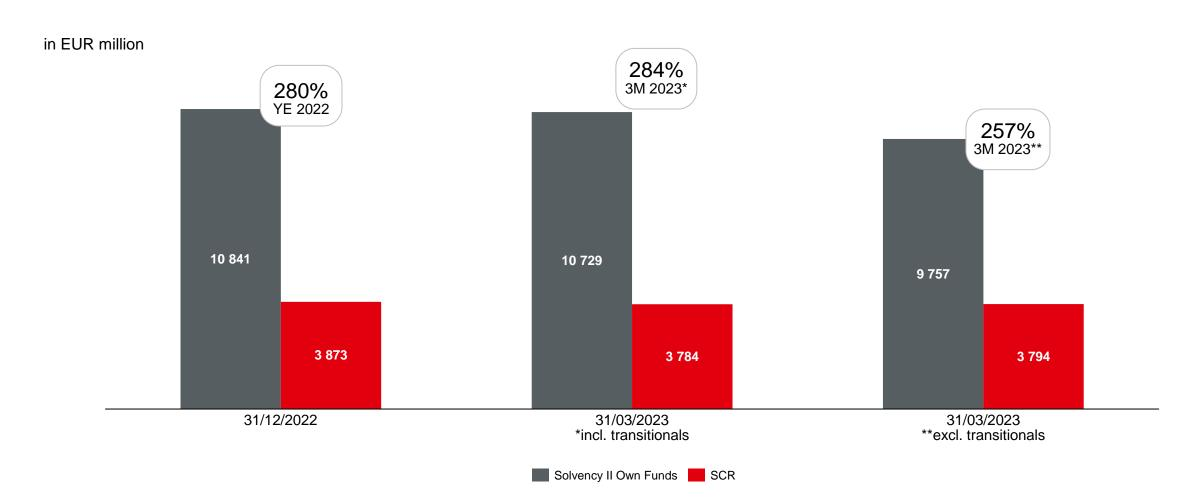
Date	Impaired value
31/12/2022	~€ 78mn
31/03/2023	~€ 69mn
26/05/2023	~€ 50mn

#### **Bank Exposure Overview**

- No exposure to US regional banks
- No direct exposure to Silicon Valley Bank (SVB)
- Credit Suisse exposure of VIG amounts to 0.1% of the € 34.4bn total assets of the Group

### SOLVENCY RATIO OF VIG GROUP REMAINS STRONG

Solvency position as of end of first quarter 2023 compared to YE 2022

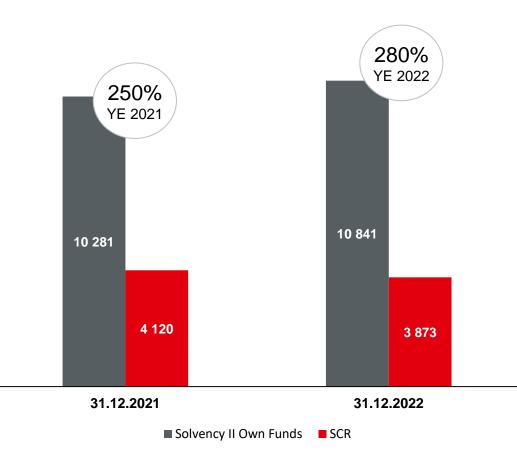


5

### SOLVENCY RATIO OF VIG GROUP AS OF YE 2022 IMPROVED TO 280%

Solvency position YE 2022 compared to YE 2021

in EUR million

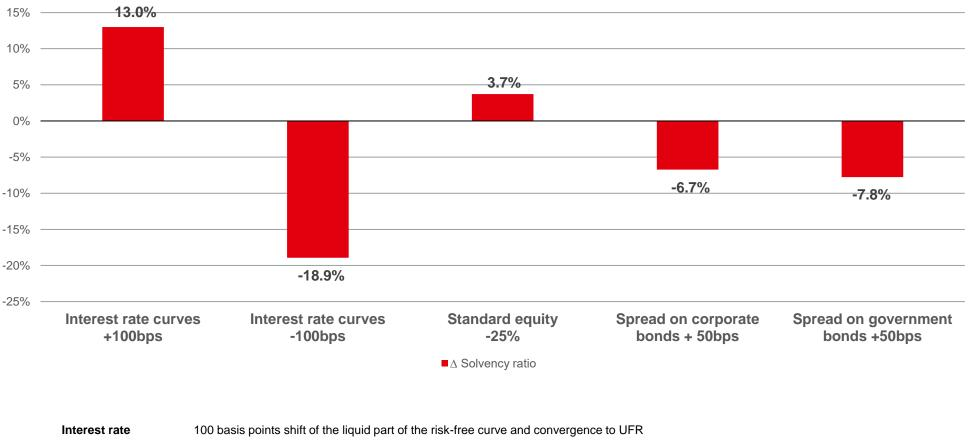


VIG AG in EUR million	31.12.2021	31.12.2022
Solvency capital requirement	4 120	3 873
Market risk	3 556	2 711
Counterparty default risk	382	376
Life underwriting risk	1 548	2 156
Health underwriting risk	607	600
Non-life underwriting risk	795	1 004
Intangible asset risk	0	0
Diversification	-2 061	-2 302
Basic solvency capital requirement	4 827	4 544
Operational risk	341	380
Loss-absorbing capacity of technical provisions	-631	-939
Loss-absorbing capacity of deferred taxes	-557	-401
Capital requirement for other financial sectors	46	66
Capital requirement for non-controlled participations	16	15
Capital requirement for residual undertakings	79	207
Eligible own funds	10 281	10 841
Solvency ratio	250%	280%

### SENSITIVITY ANALYSIS

Market sensitivities as of 31.12.2022

Spreads



All equity positions except strategic participations (including equities in investment funds) and adjustment of the symmetric adjustment factor Standard equity Increase of implied spreads of all corporate / government bonds (including corporate / government bonds in investment funds)

-

### **UPDATE AND OUTLOOK**

Proven business model ensures further positive development

#### Update: continued premium growth despite challenging macroeconomic environment

- Premium growth supported by indexation and tariff adoptions
- Operative performance according to plan
- Reduction of Russian government and corporate bond exposure
- NatCat Event Türkiye: expected gross impact incl. active reinsurance of € 170mn
- Unchanged strong Solvency ratio

#### **Outlook: VIG aims for further positive operating performance in 2023**

- Macroeconomic environment to stay challenging and capital markets remain volatile
- Inflation expected to decrease, but remains elevated in VIG markets in 2023
- Slowing economic activity, but growth above EU27 average in VIG markets
- Figures and KPIs according to IFRS 9 and IFRS 17 will be provided with half-year results 2023

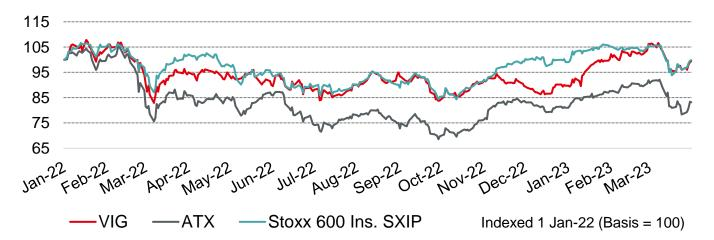
### **VIG SHARE**

Number of common shares: 128,000,000 / ISIN: AT0000908504

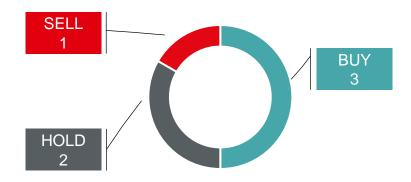
#### General information

Listings Ticker		Rating	Major Indices
Vienna	Stock Exchanges: VIG	Standard & Poor's:	ATX
Prague	<ul> <li>Bloomberg: VIG AV / VIG CP / VIG XH</li> </ul>	A+, stable outlook	ATX Prime
Budapest	Reuters: VIGR.VI / VIGR.PR / VIGR.H		PX

### VIG compared to ATX and Stoxx Europe 600 Ins.



### Analyst recommendations (31/03/2023)



### Share price development 3M 2023

High	EUR	26.55
Low	EUR	22.25
Price as of 31 Mar. 2023	EUR	24.75
Market cap.	EUR	3.17bn
Share performance (excl. dividends)	%	+10.7



-

### **CONTACT DETAILS / FINANCIAL CALENDAR**

Investor Relations / investor.relations@vig.com / www.vig.com

Nina Higatzberger-Schwarz Tel. +43 (0)50 390 – 21920 nina.higatzberger@vig.com Sylvia Machherndl Tel. +43 (0) 50 390 – 21151 sylvia.machherndl@vig.com

Katarzyna Bizon Tel. +43 (0)50 390 – 20071 katarzyna.bizon@vig.com Petra Haubner Tel. +43 (0)50 390 – 20295 petra.haubner@vig.com

Sylvia Hollerer Tel. +43 (0)50 390 – 21919 sylvia.hollerer@vig.com Lena Paula Grießer Tel. +43 (0)50 390 – 22126 lena.paula.griesser@vig.com

#### Financial calendar 2023\*

Date	Event
15 Mar. 2023	Preliminary results for the financial year 2022
19 Apr. 2023	Results, Annual Report and Sustainability Report for the year 2022
16 May 2023	Record date Annual General Meeting
26 May 2023	Annual General Meeting
30 May 2023	Ex-dividend day
31 May 2023	Record date dividend
31 May 2023	Update first quarter 2023
01 June 2023	Dividend payment day
30 Aug. 2023	Results for the first half-year 2023
30 Nov. 2023	Update first three quarters 2023

\* Preliminary planning





### **DISCLAIMER** IMPORTANT NOTICE

These materials do not constitute or form part, or all, of any offer or invitation to sell or issue, or any solicitation of any offer to purchase or subscribe for, any securities in any jurisdiction in which such solicitation, offer or sale would be unlawful, nor shall part, or all, of these materials form the basis of, or be relied on in connection with, any contract or investment decision in relation to any securities. These materials contain forward-looking statements based on the currently held beliefs and assumptions of the management of VIENNA INSURANCE GROUP AG Wiener Versicherung Gruppe ("VIG"), which are expressed in good faith and, in their opinion, reasonable. These statements may be identified by words such as "expectation" or "target" and similar expressions, or by their context. Forward-looking statements involve known and unknown risks, uncertainties and other factors, which may cause the actual results, financial condition, performance, or achievements express or implied by such forward-looking statements. Given these risks, uncertainties and other factors, recipients of this document are cautioned not to place undue reliance on these forward-looking statements. VIG disclaims any obligation to update these forward-looking statements to reflect future events or developments.